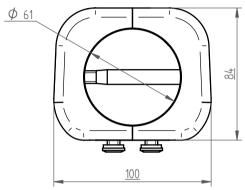


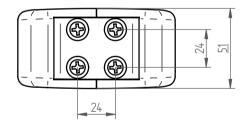
This pack contains:

1 heavy duty collar with covers

60MM LARGE ACCESSORY COLLAR WITH COVERS







- Heavy duty accessory collar for use with 60mm poles
- Provides attachment for B-Tech modulus system mounts
- Double attachment
- Aesthetic cover plates included to hide fasteners

Head Office B-Tech International Ltd.

Bennett House, Long March, Daventry, Northants NN11 4NR, UK Tel: +44 (0)1327 300 787 Fax: +44 (0)1327 706 562 Email: info@btechavmounts.co.uk

Europe B-Tech PRO-AV byba

Brixtonlaan 32. Zaventem 1930. Brussels. Belgium Tel: +32 (0)2 720 92 71 Fax: +32 (0)2 725 42 15 Email: info@btechproav.com

North America B-Tech Audio Video Mounts.

10 Greg Street, #108, Sparks, NV 89431, USA Tel: (1)800 975 5812 Fax: (1)800 592 2876 Email: info@btechavmounts.com

B-Tech International (Hong Yong) Ltd.

23rd Floor, Manulife Tower, North Point, HK Tel: (+852) 2556 7337 Fax: (+852) 2556 7321 Email: info@btechavmounts.com.hk

Asia Pacific

Caution: This collar is intended for use only with the maximum weights indicated. Use with heavier than the maximum

Important Safety Instructions.

Read first

Do not attempt to install this product until all instructions and warnings have been read and properly understood. Please keep these instructions for future reference.

indicated may result in instability causing possible injury.

B-Tech International Limited, its distributors and dealers are not liable or responsible for damage or injury caused by improper installation, improper use or failure to observe these safety instructions. In such cases, all guarantees will expire.

General

B-Tech International Ltd recommends that a professional AV installer or other suitably qualified person install this product. Great care must always be taken during installation as most AV equipment is of a fragile nature, possibly heavy and easily damaged if dropped.

If you do not fully understand the instructions or are not sure how to install this product safely, then please consult a professional for advice and/or to install this product for you. Failure to mount this product correctly may cause serious injury or death both during installation and at any time thereafter.

Do not mount any AV equipment that exceeds the specific weight limit of the product you are installing. This weight limit will be clearly stated on each product and its packaging and will vary from product to product.

Product location

Please pay careful attention to where this product is located.

If located in a public or frequently populated area ensure that the product is out of the immediate reach of people. If any AV equipment is to be suspended over the likely path or location of people then great care should be taken to secure all parts of the installation from

Fixing hardware

It is highly recommended that all fixing screws be used where supplied and that the purpose of all other fixing hardware is fully understood.

The installer must be satisfied that any supplied fixing hardware is suitable for each specific installation. If any fixing screws or included hardware are deemed not sufficient for a safe installation then please consult a professional or your local hardware store.

Hazard limitation

Some products have moving parts and the potential to cause injury through the crushing or trapping of fingers or other body parts.

Particular attention to the nature of moving parts is required especially when assembling installing and adjusting during set up.

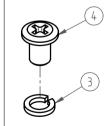
Immediately after installations double-check that the work done is safe and secure. Doublecheck all necessary fixings are present and are of ample tightness.

It is recommended that periodic inspections of the product and its fixing points are made as frequently as possible to ensure that safety is maintained. If in doubt consult a professional AV installer or other suitably qualified person.



PARTS LIST

No	PART NAME	DESCRIPTION	QTY
1	BT7060 COLLAR	TO FIT 60MM POLES	1
2	M10 X 20mm GRUB SCREWS	TO CLAMP COLLAR TO POLE	4
3	M8 SPRING WASHER	SITS UNDER SCREW HEADS	9
4	M8 X 12mm FLAT HEAD CROSS SCREW	TO ATTACH ACCESSORIES	8
5	M8 X 80mm SAFETY BOLT	PASSES THROUGH POLE	1
6	BT7060 COLLAR COVERS HALF	PUSH FIT AROUND COLLAR	2
7	5mm ALLEN KEY	TO TIGHTEN (PARTS 2 & 5)	1



Spare screws and washers are provided for use on the other side of the collar if two accessories need to be attached.

Covers cannot be used in this situation.

Attention!

For additional security and/or safety, an optional safety bolt is provided (Part 5). The pole may be drilled through to accommodate this bolt at the installers discretion. The absence of this bolt does not effect the load bearing capacity or stability of the collar, provided that the four grub screws (Part 2) are sufficiently tightend.

PLEASE KEEP THIS PARTS LIST FOR FUTURE REFERENCE